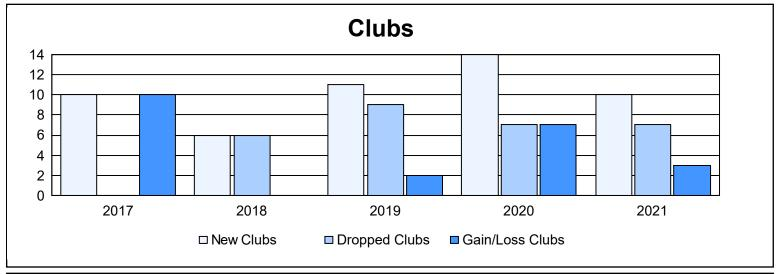
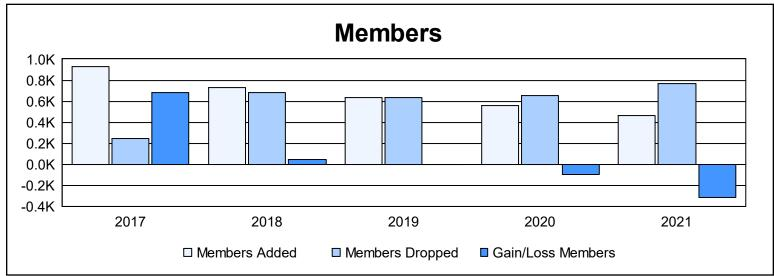
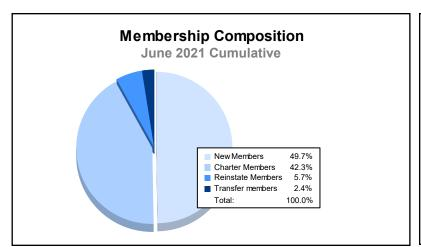
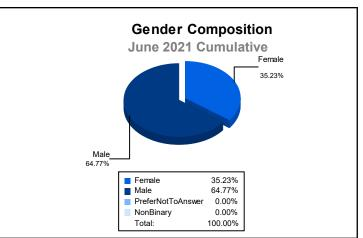
District 3233G2 As of June 2021 Cumulative

Year	New Clubs	Dropped Clubs	Gain/ Loss Clubs	New Members	Charter Members	Reinstate Members	Transfer Members	Total Member Added	Total Members Dropped	Gain/ Loss Members
2016-2017	10	0	10	650	240	26	11	927	242	685
2017-2018	6	6	0	535	146	32	12	725	681	44
2018-2019	11	9	2	261	289	59	21	630	634	-4
2019-2020	14	7	7	244	233	46	34	557	651	-94
2020-2021	10	7	3	228	194	26	11	459	771	-312
Average	10	6	4	384	220	38	18	660	596	64









MBR0065 Page 2 of 2 5/10/2022 2:55:41AM